



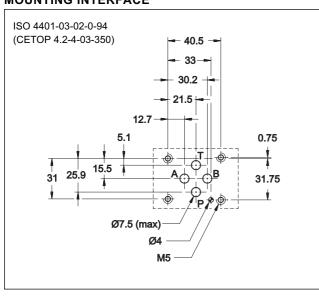
MERS FLOW RESTRICTOR VALVE SERIES 50

MODULAR VERSION ISO 4401-03 (CETOP 03)

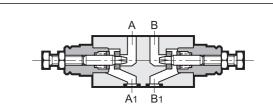
p max **350** bar

Q max (see table of performances)

MOUNTING INTERFACE



OPERATING PRINCIPLE



- This is a non-compensated flow control valve with a check valve for reverse free flow. It is made in the modular version and with mounting surface according to the ISO 4401 (CETOP RP 121 H) standards.
- It can be assembled quickly under all ISO 4401-03 (CETOP 03) valves without use of pipes, but using only suitable tie-rods or bolts, thus forming compact modular groups.
- It is normally supplied with a hexagonal head adjustment screw

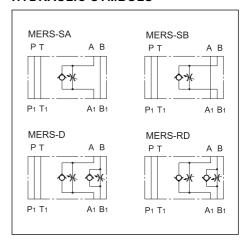
CONFIGURATIONS (see Hydraulic symbols table)

- Configuration "SA": Used when control of the flow exiting from the actuator on line A is desired.
- Configuration "SB": Used when control of the flow exiting from the actuator on line B is desired.
- Configuration "D": Allows an indipendent flow control exiting from the two chambers of the actuator.
- Configuration "RD": Allows an indipendent flow control entering in the two chambers of the actuator.
- All the configurations have an incorporated check valve that allows reverse free flow (cracking pressure of 0,5 bar).

PERFORMANCES (measured with mineral oil of viscosity 36 cSt at 50°C)

Maximum operating pressure Check valve cracking pressure	bar	350 0,5
Maximum flow rate in the controlled lines Maximum flow rate in the free lines Min. controlled flowrate with Δp 10 bar	l/min	50 75 ≤0,060
Ambient temperature range	°C	-20 / +50
Fluid temperature range	°C	-20 / +80
Fluid viscosity range	cSt	10 ÷ 400
Fluid contamination degree	According to ISO 4406:1999 class 20/18/15	
Recommended viscosity	cSt	25
Mass:	kg	1,3

HYDRAULIC SYMBOLS

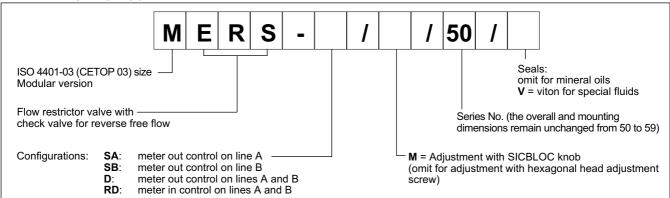


1/2

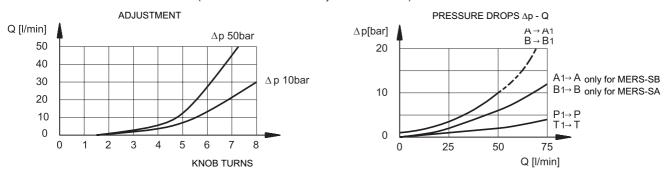
64 200/107 ED



1 - IDENTIFICATION CODE



2 - CHARACTERISTIC CURVES (values obtained with viscosity of 36 cSt at 50°C)



3 - HYDRAULIC FLUIDS

Use mineral oil-based hydraulic fluids HL or HM type, according to ISO 6743-4. For these fluids, use NBR seals. For fluids HFDR type (phosphate esters) use FPM seals (code V). For the use of other kinds of fluid such as HFA, HFB, HFC, please consult our technical department. Using fluids at temperatures higher than 80 °C causes a faster degradation of the fluid and of the seals characteristics. The fluid must be preserved in its physical and chemical characteristics.

4 - OVERALL AND MOUNTING DIMENSIONS

