

# NL10FT Tropical Compressor R134a 220-240V 50Hz

## General

Code number	105G6829
Approvals	EN 60335-2-34, CCC
Compressors on pallet	80

## Application

Application	LE	3P	
Frequency	Hz	50	60
Evaporating temperature	°C	-35 to -10	_
Voltage range	V	187 - 254	_
Max. condensing temperature continuous (short)	°C	60 (70)	_
Max. winding temperature continuous (short)	°C	125 (135)	_

## **Cooling requirements**

Frequency	Hz	50					
Application		LBP	MBP	HBP	LBP	MBP	HBP
32°C		S	_	_	_	_	_
38°C		F <sub>1</sub>	_	_	_	_	_
43°C		F <sub>1</sub>	_	_	_	_	_

Remarks on application: In capillary tube systems where non-equalized pressures may occur at compressor start, or in areas with short power supply drop-outs, a starting capacitor can be used for ensuring a successful start (CSIR).

# Application NL10FT SECOP Blue stripe SUCTION SUCTION Serial number 105G Barcode on white background Country of origin or manufacturer NL10FT SECOP R134a WHO WAS SECOP R134a SUCTION Machine Serial number 105G 6829 Made by Secop

S = Static cooling normally sufficient

= Oil cooling

F<sub>1</sub> = Fan cooling 1.5 m/s (compressor compartment temperature equal to ambient temperature)

F<sub>2</sub> = Fan cooling 3.0 m/s necessary

SG = Suction gas cooling normally sufficent

= not applicable in this area

## Motor

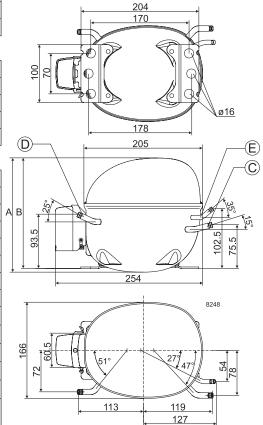
Motor type		RSIR	/CSIR
LRA (rated after 4 sec. UL984), HST   LST	Α	10.4	9.2
Cut in Current, HST   LST	Α	10.4	13.6
Resistance, main   start winding (25°C)	Ω	8.2	14.7

## Design

Displacement	cm <sup>3</sup>	10.10
Oil quantity (type)	cm <sup>3</sup>	300
Maximum refrigerant charge	g	400
Free gas volume in compressor	cm <sup>3</sup>	2360
Weight without electrical equipment	kg	10.5

### **Dimensions**

Height	mm	A	203
		В	197
		B1	_
		B2	_
Suction connector	location/I.D. mm   angle	C 8.:	2   15°
	material   comment	Cu-plated	l steel   Al cap
Process connector	location/I.D. mm   angle	D 6.:	2   25°
	material   comment	Cu-plated	l steel   Al cap
Discharge connector	location/I.D. mm   angle	E 6.	2   35°
	material   comment	Cu-plated	l steel   Al cap
Oil cooler connector	location/I.D. mm   angle	F	_
	material   comment		_
Connector tolerance	I.D. mm	±0.09, on 5	5.0 +0.12/+0.20
Remarks:			

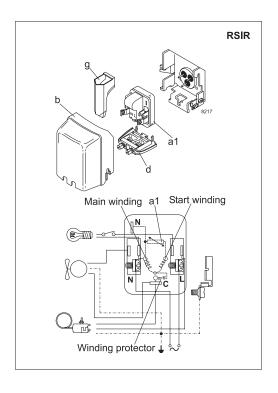


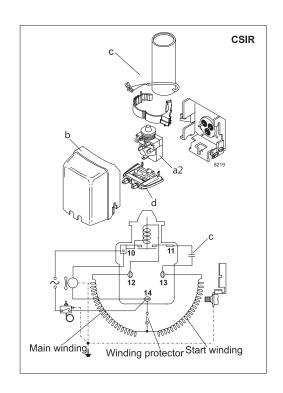
# **EN 12900 Household (CECOMAF)** 220V, 50Hz, static cooling, PTC consumption incl.

Evap. temp in °C	-45	-40	-35	-30	-25	-23.3	-20	-15	-10	-6.7	-5	0	5	7.2	10	15	20
Capacity in W			115	158	210	231	275	352	444								
Power cons. in W			159	184	215	227	249	284	316								
Current cons. in A			1.35	1.41	1.50	1.54	1.62	1.74	1.87								
COP in W/W			0.72	0.86	0.98	1.02	1.10	1.24	1.40								

ASHRAE LBP	220V, 50Hz, static cooling, PTC consumption incl.

Evap. temp in °C	-45	-40	-35	-30	-25	-23.3	-20	-15	-10	-6.7	-5	0	5	7.2	10	15	20
Capacity in W			141	194	259	284	338	434	548								
Power cons. in W			160	185	216	227	250	285	317								
Current cons. in A			1.35	1.41	1.50	1.54	1.62	1.75	1.87								
COP in W/W			0.88	1.05	1.20	1.25	1.35	1.52	1.73								





Accessories for	NL10FT	Figure	Code number
PTC starting device	6.3 mm spade connectors	-4	103N0011
	4.8 mm spade connectors	a1	103N0018
Starting relay	6.3 mm spade connectors	a2	117U6002
Start capacitor 80 µF	6.3 mm spade connectors	С	117U5015
Cover		b	103N2010
Cord relief		d	103N1010
Protection screen for P	ГС	g	103N0476

Test conditions	EN 12900/ CECOMAF	ASHRAE
Condensing temperature	55°C	55°C
Ambient temperature	32°C	32°C
Suction gas temperature	32°C	32°C
Liquid temperature	no subcooling	32°C

Mounting accessories		Code number
Bolt joint for one comp.	Ø: 16 mm	118-1917
Bolt joint in quantities	Ø: 16 mm	118-1918
Snap-on in quantities	Ø: 16 mm	118-1919

Secop accepts no responsibility for possible errors in catalogs, brochures, and other printed material. Secop reserves the right to alter its products without notice. This also applies to products already on order provided that such alterations can be made without subsequential changes being necessary to specifications already agreed. All trademarks in this material are the property of the respective companies. Secop and the Secop logotype are trademarks of Secop GmbH. All rights reserved. www.secop.com