

TL2.5F Standard Compressor R134a 115V 60Hz

General

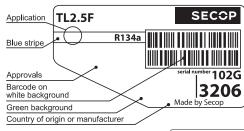
Code number	102G3206				
Approvals	UL984				
Compressors on pallet	125				

Application

Application		LBP/MBP				
Frequency	Hz	50	60			
Evaporating temperature	°F	_	-13 to 23			
Voltage range	V	_	103 - 127			
Max. condensing temperature continuous (short)	°F	_	140 (158)			
Max. winding temperature continuous (short)	°F	_	257 (257)			

Cooling requirements

Frequency	Hz		50			60	
Application		LBP	MBP	HBP	LBP	MBP	НВР
90°F		_	_	_	S	S	_
100°F		_	_	_	S	S	_
110°F		-	_	_	S	S	_
Remarks on application:							



SECOP TL2.5F 115V-60Hz 1PH consus THERMALLY PROTECTED Approval mark

= Static cooling normally sufficient

О = Oil cooling

= Fan cooling 1.5 m/s (compressor compartment temperature equal to ambient temperature)

F₂ = Fan cooling 3.0 m/s necessary

SG = Suction gas cooling normally sufficent

= not applicable in this area

Motor

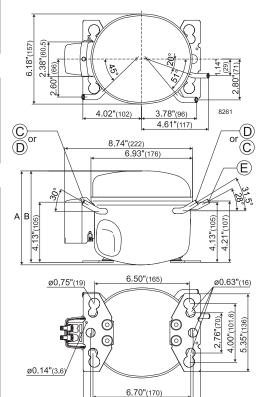
Motor type	RSIR				
LRA (rated after 4 sec. UL984), HST LST	Α	_	5.3		
Cut in Current, HST LST	Α	_	14.5		
Resistance, main start winding (77°F)	Ω	7.3	4.8		

Design

Displacement	cu.in	0.16
Oil quantity (type)	fl.oz.	6.1 (polyolester)
Maximum refrigerant charge	OZ.	14.0
Free gas volume in compressor	fl.oz.	54.2
Weight without electrical equipment	lbs.	14.7

Dimensions

Height	inch	Α	6.42
		В	6.26
		В1	_
		B2	_
Suction connector	location, I.D. in. angle	С	0.252-0.259 30°
	material comment		Copper Rubber plug
Process connector	location, I.D. in. angle	D	0.252-0.259 31.5°
	material comment		Copper Rubber plug
Discharge connector	location, I.D. in. angle	Е	0.202-0.205 28°
	material comment		Copper Rubber plug
Oil cooler connector	location, I.D. in. angle	F	_
·	material comment		_
Remarks:			



7.01"(178) 8.03"(204)

ASHRAE LBP 115V, 60Hz, static cooling

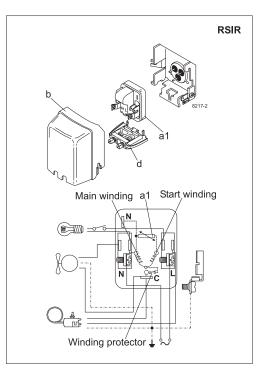
Evap. temp. in °F	-49	-40	-30	-20	-13	-10	0	10	14	20	30	40	41	45	50	59	68
Capacity in BTU/h					181	202	287	396	445	524							
Power cons. in W					61	65	77	90	95	104							
Current cons. in A					0.91	0.94	1.00	1.08	1.13	1.22							
EER in BTU/Wh					2.96	3.11	3.73	4.42	4.69	5.05							

ASHRAE MBP	115V, 60Hz, static cooling

Evap. temp. in °F	-49	-40	-30	-20	-13	-10	0	10	14	20	30	40	41	45	50	59	68
Capacity in BTU/h					162	180	255	354	397	466							
Power cons. in W					61	65	77	90	95	104							
Current cons. in A					0.91	0.94	1.00	1.08	1.13	1.22							
EER in BTU/Wh					2.63	2.77	3.32	3.93	4.18	4.49							

EN 12900 Household (CECOMAF) 115V, 60Hz, static cooling

Evap. temp. in °F	-49	-40	-30	-20	-13	-10	0	10	14	20	30	40	41	45	50	59	68
Capacity in W					43	48	68	93	105	124							
Power cons. in W					61	65	77	90	95	104							
Current cons. in A					0.91	0.94	1.00	1.08	1.13	1.22							
COP in W/W					0.70	0.74	0.88	1.04	1.11	1.19							



Accessories for	TL2.5F	Figure	Code number
PTC starting device	1/4 in. spade connect. 3/16 in. spade connect.	a1	103N0026 103N0023
Cover	o, ro in. space connect.	b	103N2011
Cord relief		d	103N1010

Test conditions	ASHRAE LBP	ASHRAE MBP	EN 12900/ CECOMAF
Condensing temp.	130°F	130°F	131°F
Ambient temp.	90°F	95°F	90°F
Suction gas temp.	90°F	95°F	90°F
Liquid temperature	90°F	115°F	no subcooling

Mounting accessories		Code number
Bolt joint for one comp.	Ø: 5/8 in.	118-1917
Bolt joint in quantities	Ø: 5/8 in.	118-1918
Snap-on in quantities	Ø: 5/8 in.	118-1919

Secop accepts no responsibility for possible errors in catalogs, brochures, and other printed material. Secop reserves the right to alter its products without notice. This also applies to products already on order provided that such alterations can be made without subsequential changes being necessary to specifications already agreed. All trademarks in this material are the property of the respective companies. Secop and the Secop logotype are trademarks of Secop GmbH. All rights reserved. www.secop.com