

TL5F **Standard Compressor** R134a 220-240V 50Hz

General

Code number	102G4501
Approvals	EN 60335-2-34 w. Annex AA, CCC
Compressors on pallet	125

Application

Application	LBP				
Frequency	Hz	50	60		
Evaporating temperature	°C	-35 to -10	_		
Voltage range	V	198 - 254	_		
Max. condensing temperature continuous (short)	°C	60 (70)	_		
Max. winding temperature continuous (short)	°C	125 (135)	_		

Cooling requirements

Frequency	Hz		50			60	
Application		LBP	MBP	HBP	LBP	MBP	HBP
32°C		S	_	_	_	_	_
38°C		S	_	_	_	_	_
43°C		-	_	_	_	_	_

Remarks on application:

SECOP TL5F Application Blue stripe Approvals

Barcode on white background 102G 4501 Yellow background Country of origin or manufacturer

= Static cooling normally sufficient

= Oil cooling

 F_1 = Fan cooling 1.5 m/s (compressor compartment temperature equal to ambient temperature)

F₂ = Fan cooling 3.0 m/s necessary SG = Suction gas cooling normally sufficent

= not applicable in this area

Motor

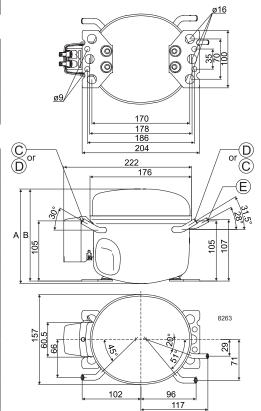
Motor type		RSIR	/CSIR
LRA (rated after 4 sec. UL984), HST LST	Α	5.1	4.3
Cut in Current, HST LST	Α	5.1	8.6
Resistance, main start winding (25°C)	Ω	18.2	15.1

Design

Displacement	cm ³	5.08
Oil quantity (type)	cm ³	180 (polyolester)
Maximum refrigerant charge	g	400
Free gas volume in compressor	cm ³	1790
Weight without electrical equipment	kg	7.5

Dimensions

Dimensions		
Height	mm	A 173
		B 169
		B1 –
		B2 –
Suction connector	location/I.D. mm angle	C 6.2 30°
	material comment	Copper Rubber plug
Process connector	location/I.D. mm angle	D 6.2 31.5°
	material comment	Copper Rubber plug
Discharge connector	location/I.D. mm angle	E 5.0 28°
	material comment	Copper Rubber plug
Oil cooler connector	location/I.D. mm angle	F –
	material comment	_
Connector tolerance	I.D. mm	±0.09, on 5.0 +0.12/+0.20
Remarks:		

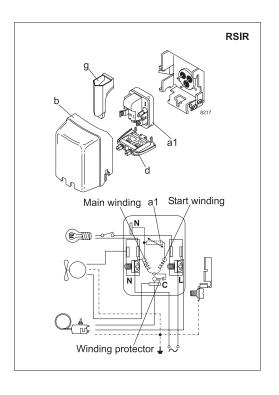


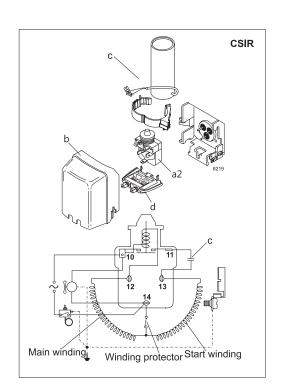
EN 12900 Household (CECOMAF) 220V, 50Hz, static cooling, PTC consumption incl.

Evap. temp in °C	-45	-40	-35	-30	-25	-23.3	-20	-15	-10	-6.7	-5	0	5	7.2	10	15	20
Capacity in W			43	60	82	91	110	144	183								
Power cons. in W			70	85	101	107	118	136	154								
Current cons. in A			0.75	0.78	0.81	0.83	0.86	0.91	0.97								
COP in W/W			0.61	0.70	0.81	0.85	0.93	1.06	1.19								

ASHRAE LBP	220V, 50Hz, static cooling, PTC consumption incl.

Evap. temp in °C	-45	-40	-35	-30	-25	-23.3	-20	-15	-10	-6.7	-5	0	5	7.2	10	15	20
Capacity in W			53	74	101	112	136	177	226								
Power cons. in W			70	85	101	107	118	136	154								
Current cons. in A			0.75	0.78	0.81	0.83	0.86	0.91	0.97								
COP in W/W			0.75	0.86	1.00	1.05	1.15	1.30	1.47								





Accessories for	TL4F	Figure	Code number
PTC starting device	6.3 mm spade connectors	-4	103N0011
	4.8 mm spade connectors	a1	103N0018
Starting relay	6.3 mm spade connectors	a2	117U6004
Start capacitor 60 µF	6.3 mm spade connectors	С	117U5014
Cover		b	103N2010
Cord relief		d	103N1010
Protection screen for P	ГС	g	103N0476

Test conditions	EN 12900/ CECOMAF	ASHRAE
Condensing temperature	55°C	55°C
Ambient temperature	32°C	32°C
Suction gas temperature	32°C	32°C
Liquid temperature	no subcooling	32°C

Mounting accessories		Code number
Bolt joint for one comp.	Ø: 16 mm	118-1917
Bolt joint in quantities	Ø: 16 mm	118-1918
Snap-on in quantities	Ø: 16 mm	118-1919

Secop accepts no responsibility for possible errors in catalogs, brochures, and other printed material. Secop reserves the right to alter its products without notice. This also applies to products already on order provided that such alterations can be made without subsequential changes being necessary to specifications already agreed. All trademarks in this material are the property of the respective companies. Secop and the Secop logotype are trademarks of Secop GmbH. All rights reserved. www.secop.com