Capsule pressure gauge, stainless steel For the process industry Models 632.50, 633.50, NS 63, 100, 160

WIKA data sheet PM 06.03











for further approvals see page 3

Applications

- With liquid-filled case for applications with high dynamic pressure loads or vibrations (model 633.50)
- For gaseous, dry and aggressive media, also in aggressive environments
- Process industry: Chemical, petrochemical, pharmaceutical, biotechnology, machine and power generation industries

Special features

- Zero point correction in front
- Completely from stainless steel
- Special connection location on request
- Low scale ranges from 0 ... 2.5 mbar



Capsule pressure gauge model 632.50

Description

The model 632.50 capsule pressure gauges are completely manufactured from stainless steel and are therefore particularly suited for applications in the process industry. They are based upon the proven capsule measuring system. On pressurisation, the expansion of the capsule element, proportional to the incident pressure, is transmitted to the movement and indicated.

The modular design enables a multitude of combinations of case materials, process connections, nominal sizes and scale ranges. Due to this high variance, the instrument is suitable for use in a wide range of applications within the process industry.

For mounting in control panels, the capsule pressure gauges can, depending on the process connection, be fitted with a mounting flange or with a triangular profile ring and mounting bracket.

The model 633.50 with liquid-filled case is suitable for high dynamic pressure loads and vibrations.



Standard version

Design

EN 837-3

Nominal size in mm

63, 100, 160

Accuracy class

1.6

Scale ranges

NS 63: 0 ... 40 mbar to 0 ... 600 mbar NS 100: 0 ... 16 mbar to 0 ... 600 mbar NS 160: 0 ... 2.5 mbar to 0 ... 600 mbar or all other equivalent vacuum or combined pressure and vacuum ranges

Pressure limitation

Steady: Full scale value

Fluctuating: 0.9 x full scale value

Permissible temperature

Ambient: -20 ... +60 °C Medium: ≤ 100 °C

Temperature effect

When the temperature of the measuring system deviates from the reference temperature (+20 $^{\circ}$ C): max. ±0.6 %/10 K of full scale value

Ingress protection per IEC/EN 60529

IP54 for model 632.50 (without case filling) IP65 for model 633.50 (with case filling)

Process connection

Stainless steel 316L Lower mount (radial) or lower back mount ¹⁾ NS 63: Male thread G ½ B, SW 14 NS 100, 160: Male thread G ½ B, SW 22

Pressure element

Stainless steel 316L

Sealing

FPM/FKM

Movement

Stainless steel

Zero point setting

In front

Dial

Aluminium, white, black lettering

Pointer

Aluminium, black

Case

Stainless steel

Window

Laminated safety glass

(for case filling: Polycarbonate or clear non-splintering plastic)

Ring

Bayonet ring, stainless steel

Case filling 1)

Glycerine-water mixture for scale ranges ≥ 60 mbar 2)

1) only available for model 633.50 with NS 100, 160 2) Option accuracy class 1.0 available from \geq 100 mbar

Options

- Other process connection
- Sealings (model 910.17, see data sheet AC 09.08)
- Accuracy class 1.0 for model 632.50 and scale range
 ≥ 40 mbar (without fill fluid)
- Accuracy class 1.0 for model 633.50 and scale range
 ≥ 100 mbar (with fill fluid)
- Permissible ambient temperatures -40 ... +60 °C: Model 632.50: Movement wetted with Fomblin[®] Z03 Model 633.50: Case filling with silicone oil
- Overload or vacuum safety with scale range:

> 40 mbar: 10 x full scale value ≤ 40 mbar: 3 x full scale value

- Surface mounting flange
- NS 100 and 160: Panel mounting flange
- NS 100 and 160: Triangular profile ring with clamp
- Switch contact for model 632.50.100, from scale range ≥ 100 mbar (model 831, see data sheet AC 08.01)

Approvals

- Pp									
Logo	Description	Country							
CE	EU declaration of conformity ■ Pressure equipment directive	European Union							
⟨£x⟩	ATEX directive (option)Hazardous areas								
	Zone 1 gas II 2G Ex h IIC T6 T1 Gb Zone 20 dust II 2D Ex h IIIC T85°C T450°C Db Ignition protection type "c", constructive safety								
EHLEx	EAC (option) ■ Pressure equipment directive ■ Hazardous areas	Eurasian Economic Community							
©	GOST (option) Metrology, measurement technology	Russia							
6	KazInMetr (option) Metrology, measurement technology	Kazakhstan							
-	MTSCHS (option) Permission for commissioning	Kazakhstan							
(BelGIM (option) Metrology, measurement technology	Belarus							
•	UkrSEPRO (option) Metrology, measurement technology	Ukraine							
	Uzstandard (option) Metrology, measurement technology	Uzbekistan							
-	CPA (option) Metrology, measurement technology	China							

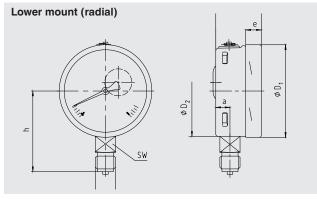
Certificates (option)

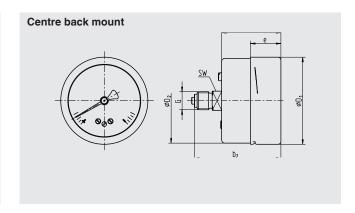
- 2.2 test report
- 3.1 inspection certificate

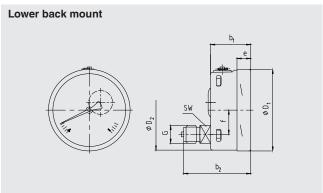
Approvals and certificates, see website

Dimensions in mm

Standard version







NS	Dimensions in mm										Weight in kg	
	а	b	b ₁	b ₂	D ₁	D ₂	е	f	G	h ±1	SW	
63	9.5	42	42	63	64	62	22	_ 1)	G 1/4 B	52	14	0.19
100	15.5	49.5	49.5	83	101	99	17.5	30	G 1/2 B	87	22	0.60
160	15.5	49.5	49.5	83	161	159	17.5	50	G 1/2 B	118	22	1.10


Process connection per EN 837-1 / 7.3

Ordering information

Model / Nominal size / Scale range / Process connection / Connection location / Options

© 12/2008 WIKA Alexander Wiegand SE & Co. KG, all rights reserved. The specifications given in this document represent the state of engineering at the time of publishing. We reserve the right to make modifications to the specifications and materials.

WIKA data sheet PM 06.03 · 11/2020





¹⁾ With NS 63: Centre back mount process connection