NOVA UP

SUBMERSIBLE PUMPS



TECHNICAL DATA

Operating range:

from 1 to 15 m³/h with head up to 10 metres.

Liquid temperature range:

from 0 $^{\circ}$ C to +35 $^{\circ}$ C for domestic use.

Pumped liquid: dirty water without fibres.

Minimum draught depth:

 NOVA UP 300 M-A
 120 mm

 NOVA UP 300 M-NA
 60 mm

 NOVA UP 600 M-A
 165 mm

 NOVA UP 600 M-NA
 70 mm

Max. immersion depth: 7 metres. **Installation:** vertical, fixed or portable.

Protection class: IP 68. **Insulation class:** F.

APPLICATIONS

The vertical delivery draining submersible pump is suitable for domestic automatically operated fixed applications, for draining basements and garages that are subject to flooding. Thanks to its compact, easy to handle shape, it may also be used as a portable pump for emergencies such as lifting water from tanks or rivers, emptying swimming pools, fountains, excavations, and pedestrian subways. It is also ideal for gardening, and hobby applications in general. This pump can be used with liquids containing solid particles of up to 10 mm in size. The level switch allows fixed installation, ensuring automatic operation. With removable filter, it is capable of suction of up to a minimum of 2/3 mm (filter removed).

CONSTRUCTION FEATURES OF THE PUMP

Hydro resistant technopolymer pump body, cover, and suction grid.

Stainless steel motor, roto shaft, and bolts and screws.

Threefold seal with interposed rings with oil pre-chamber.

CONSTRUCTION FEATURES OF THE MOTOR

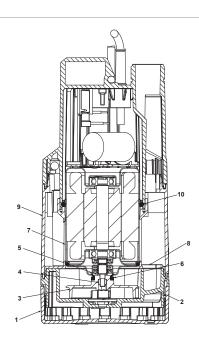
Submersible type continuous duty asynchronous motor.

Stator enclosed in airtight stainless steel casing, with an outer cover that protects the wiring and the capacitor. Rotor running on permanently lubricated ball bearings, oversized to ensure low noise and durability. Built-in thermal-amperometric protection and permanently connected capacitor.

MATERIALS

N.	PARTS*		MATERIALS			
1	SUCTION STRAINER		TECHNOPOLYMER			
2	BASE		TECHNOPOLYMER			
3	IMPELLER		TECHNOPOLYMER			
4	NUT		A2 DIN982-UNI7473 STAINLESS STEEL			
5	WASHER		A2 STAINLESS STEEL			
6	V. RING		NBR			
7	MOTOR	CASE	AISI 304 STAINLESS STEEL X5 CrNi 1810 - UNI 6900/71			
/	MOTOR	ROTOR SHAFT	AISI 416 STAINLESS STEEL UNI EN 10088-1 X12CRS13			
8	DIAPHRAGM		TECHNOPOLYMER			
9	BODY		TECHNOPOLYMER			
10	OR RING		NBR			

^{*} In contact with the liquid





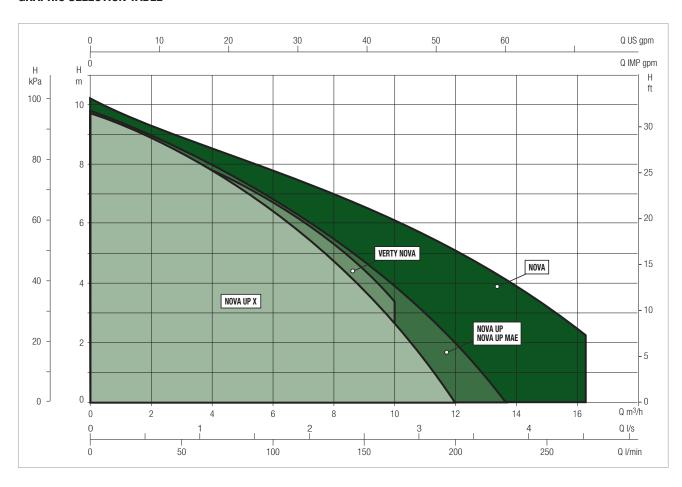
NOVA RANGE

SUBMERSIBLE PUMPS

PERFORMANCE RANGE

The performance curves are based on kinematic viscosity values $= 1 \text{ mm}^2/\text{s}$ and density equal to 1000 kg/m^3 . Curve tolerance according to ISO 9906.

GRAPHIC SELECTION TABLE



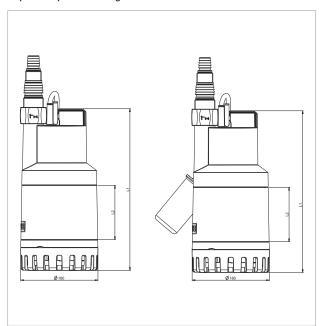
SELECTION TABLE - NOVA UP

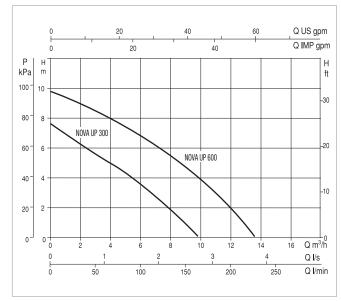
MODEL	Q= m³/h	0	1	2	3	4.5	5	6	7	7.5	9	10	12	13.5	15
	Q=I/min	0	16.6	33.3	50	75	83.3	100	116.6	125	150	166.6	200	225	250
NOVA UP 300 M	Н	7.6	6.9	6.25	5.6	4.7	4.4	3.6	2.8	2.3	1				
NOVA UP 600 M	(m)	9.8	9.4	9	8.5	7.7	7.4	6.8	6.2	5.9	4.7	3.9	2	0.3	



NOVA UP - CLEAN WATER DRAINING SUBMERSIBLE PUMPS FOR DOMESTIC USE

Liquid temperature range: from 0 °C to +35 °C for domestic use





The performance curves are based on kinematic viscosity values = 1 $\,$ mm²/s and density equal to 1000 kg/m³. Curve tolerance according to ISO 9906.

	ELECTRICAL DATA											
MODEL	POWER INPUT	P1 MAX	P2 N0	MINAL	In							
50 Hz	50 Hz	kW	kW	HP	A							
NOVA UP 300 M-A	1 x 220 - 240 V ~	0.38	0.21	0.28	1.5							
NOVA UP 300 M-NA	1 x 220 - 240 V ~	0.38	0.21	0.28	1.5							
NOVA UP 600 M-A	1 x 220 - 240 V ~	0.77	0.52	0.69	3.5							
NOVA UP 600 M-NA	1 x 220 - 240 V ~	0.77	0.52	0.69	3.5							

MODEL	L1	L2	DNM GAS	PA	CKING DIMENSIO	NS	CABLE	VOLUME	WEIGHT
	LI	LZ	DIVIVI UAS	L/A	L/B	Н	UADLE	(m³)	kg
NOVA UP 300 M-A	296	75.9	1"%	265	225	317	10 mt.	0.018	5.8
NOVA UP 300 M-NA	296	111.6	1"%	265	225	317	10 mt.	0.018	5.6
NOVA UP 600 M-A	332	111.6	1"%	265	225	352	10 mt.	0.021	7.3
NOVA UP 600 M-NA	332	75.9	1"%	265	225	352	10 mt.	0.021	7.1

NOVA UP X

SUBMERSIBLE PUMPS



TECHNICAL DATA

Operating range:

from 1 to 15 m³/h with head up to 10 metres.

Liquid temperature range:

from 0 °C to +35 °C for domestic use. **Pumped liquid:** dirty water without fibres.

Minimum draught depth:

NOVA UP X 300 M-NA 70 mm NOVA UP X 600 M-NA 80 mm **Max. immersion depth:** 7 metres. **Installation:** vertical, fixed or portable.

Protection class: IP 68. Insulation class: F.

APPLICATIONS

The submersible pump with port for connection to the suction kit with float is suitable for use in rain water recovery system tanks, as well as other tank applications.

CONSTRUCTION FEATURES OF THE PUMP

Hydro resistant technopolymer pump body, cover, and suction grid.

Stainless steel motor, roto shaft, and bolts and screws.

Threefold seal with interposed rings with oil pre-chamber.

CONSTRUCTION FEATURES OF THE MOTOR

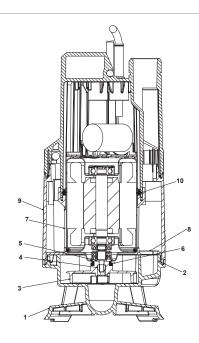
Submersible type continuous duty asynchronous motor.

Stator enclosed in airtight stainless steel casing, with an outer cover that protects the wiring and the capacitor. Rotor running on permanently lubricated ball bearings, oversized to ensure low noise and durability. Built-in thermal-amperometric protection and permanently connected capacitor.

MATERIALS

N.	PARTS*		MATERIALS				
1	BASE		TECHNOPOLYMER				
2	OR RING		NBR				
3	IMPELLER		TECHNOPOLYMER				
4	NUT		A2 DIN982-UNI7473 STAINLESS STEEL				
5	WASHER		A2 STAINLESS STEEL				
6	V. RING		NBR				
7	MOTOR	CASE	AISI 304 STAINLESS STEEL X5 CrNi 1810 - UNI 6900/71				
/	MUTUR	ROTOR SHAFT	AISI 416 STAINLESS STEEL UNI EN 10088-1 X12CRS13				
8	DIAPHRAGM		TECHNOPOLYMER				
9	BODY		TECHNOPOLYMER				
10	OR RING		NBR				

^{*} In contact with the liquid





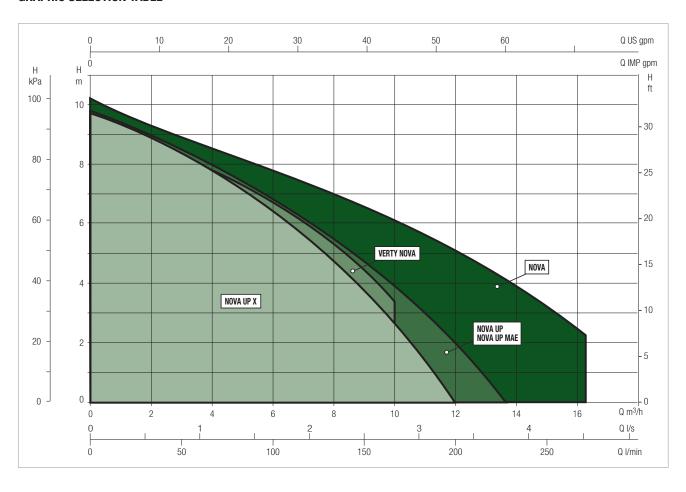
NOVA RANGE

SUBMERSIBLE PUMPS

PERFORMANCE RANGE

The performance curves are based on kinematic viscosity values $= 1 \text{ mm}^2/\text{s}$ and density equal to 1000 kg/m^3 . Curve tolerance according to ISO 9906.

GRAPHIC SELECTION TABLE



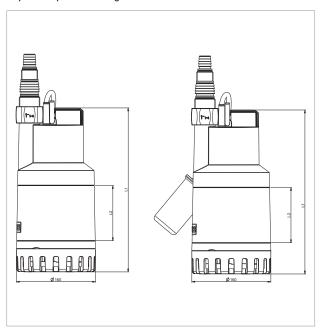
SELECTION TABLE - NOVA UP X

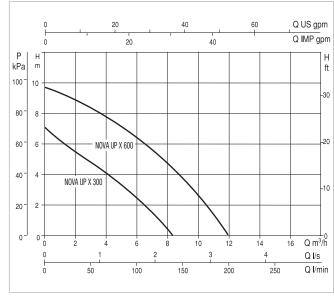
MODEL	Q= m³/h	0	1	2	3	4.5	5	6	7	7.5	9	10	12	13.5	15
	Q=I/min	0	16.6	33.3	50	75	83.3	100	116.6	125	150	166.6	200	225	250
NOVA UP X 300 M	Н	7.1	6.2	5.5	4.8	3.7	3.3	2.5	1.6	1					
NOVA UP X 600 M	(m)	9.7	9.4	8.9	8.4	7.5	7.2	6.5	5.6	5.1	3.7	2.5			



NOVA UP X - CLEAN WATER DRAINING SUBMERSIBLE PUMPS FOR DOMESTIC USE

Liquid temperature range: from 0 °C to +35 °C for domestic use





The performance curves are based on kinematic viscosity values = 1 mm 2 /s and density equal to 1000 kg/m 3 . Curve tolerance according to ISO 9906.

	ELECTRICAL DATA											
MODEL	POWER INPUT	P1 MAX	P2 N0	In								
	50 Hz	kW	kW	HP	A							
NOVA UP X 300 M-A	1 x 220 - 240 V ~	0.77	0.52	0.69	3.5							
NOVA UP X 600 M-NA	1 x 220 - 240 V ~	0.77	0.52	0.69	3.5							

MODEL	14	12	L2 DNM GAS		CKING DIMENSIO	NS	CADIE	VOLUME	WEIGHT
	L1	LZ	DININI UAS	L/A	L/B	Н	CABLE	(m³)	kg
NOVA UP X 300 M-A	313	268	1" %	198	198	415	10 mt.	0.018	5.6
NOVA UP X 600 M-NA	350	332	1"%	198	198	415	10 mt.	0.021	7.1

